# The Power to Deliver Solutions

Around the world, leading enterprises rely on Cass for our vertical expertise, processing power, and global payment network to execute critical financial transactions while driving greater control and efficiency across critical business expenses.

### THIRD QUARTER 2021 INVESTOR PRESENTATION



## Contents

Forward-Looking Statements		
<u>Cass at a Glance</u>	4	
Financial Highlights	6	
Interest Rate Trends	7	
Key Earnings Growth Strategies	8	
Growth and Performance Trends	9	
How Cass Creates Value	13	
Shareholder Information	23	
Board of Directors	24	
Executive Officers	25	

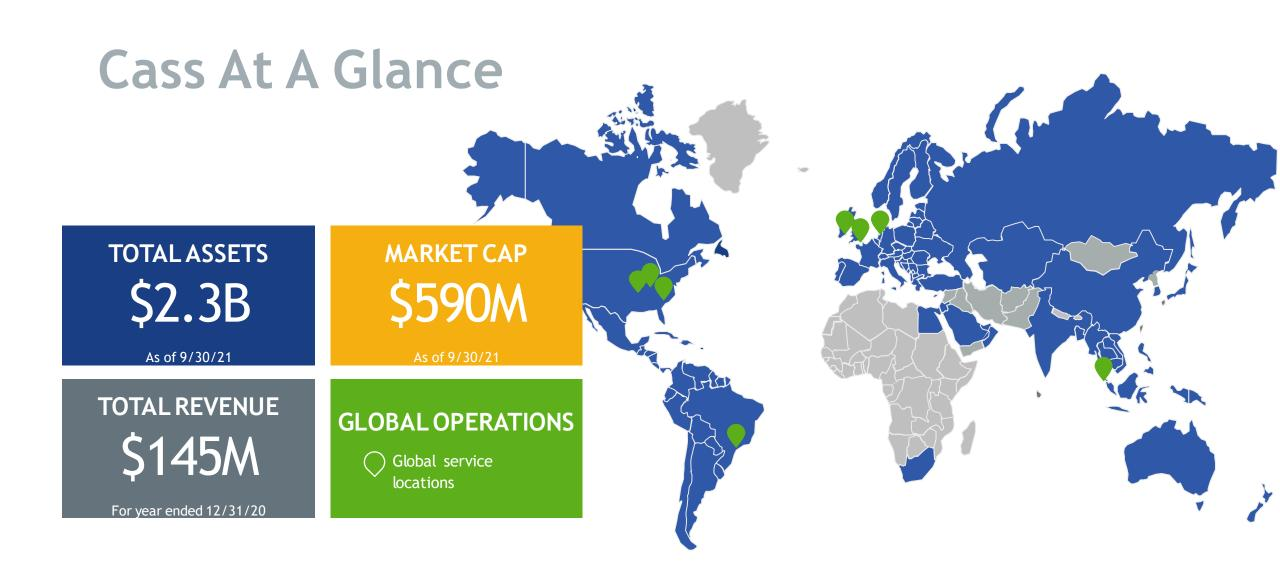




# Forward Looking Statements

This presentation contains "forward-looking statements" within the meaning of the Private Securities Litigation Reform Act of 1995. Forward-looking statements contain words such as "anticipate," "believe," "can," "would," "should," "could," "may," "predict," "seek," "potential," "wil," "estimate," "target," "plan," "project," "continuing," "ongoing," "expect," "intend" or similar expressions that relate to the Company's strategy, plans or intentions. Forward-looking statements involve certain important risks, uncertainties, and other factors, any of which could cause actual results to differ materialy from those in such statements. Such factors include, without limitation, the "Risk Factors" referenced in our most recent Form 10-K filed with the Securities and Exchange Commission (SEC), other risks and uncertainties listed from time to time in our reports and documents filed with the SEC, and the following factors: ability to execute our business strategy; business and economic conditions; effects of a prolonged government shutdown; economic, market, operational, liquidity, credit and interest rate risks associated with the Company's business; effects of any changes in trade, monetary and fiscal policies and laws; changes imposed by regulatory agencies to increase capital standards; effects of inflation, as well as, interest rate, securities market and monetary supply fluctuations; changes in the economy or supply-demand imbalances affecting local real estate values; changes in consumer and business spending; the Company's ability to realize anticipated benefits from enhancements or updates to its core operating systems from time to time without significant change in client service or risk to the Company's control environment; the Company's dependence on information technology and telecommunications systems of third-party service providers and the risk of systems failures, interruptions or breaches of security; the Company's ability to achieve organic fee income, loan and deposit growth and the composition of such growth; changes in sources and uses of funds; increased competition in the payments and banking industries; the effect of changes in accounting policies and practices; the share price of the Company's stock; the Company's ability to realize deferred tax assets or the need for a valuation allowance; ability to maintain or increase market share and control expenses; costs and effects of changes in laws and regulations and of other legal and regulatory developments; technological changes; the timely development and acceptance of new products and services; the Company's continued ability to attract, hire and maintain gualified personnel; ability to implement and/or improve operational management and other internal risk controls and processes and reporting system and procedures; regulatory limitations on dividends from the Company's bank subsidiary; changes in estimates of future loan reserve requirements based upon the periodic review thereof under relevant regulatory and accounting requirements; widespread natural and other disasters, pandemics, dislocations, political instability, acts of war or terrorist activities, cyberattacks or international hostilities; adverse effects due to the novel Coronavirus Disease 2019 (COVID-19) on the Company and its clients, counterparties, employees, and third-party service providers, and the adverse impacts on our business, financial position, results of operations, and prospects; impact of reputational risk; and success at managing therisks involved in the foregoing items. The Company can give no assurance that any goal or plan or expectation set forth in forward-looking statements can be achieved, and readers are cautioned not to place undue reliance on such statements. The forward-looking statements are made as of the date of original publication of this presentation, and the Company does not intend, and assumes no obligation, to update any forward-looking statement to reflect events or circumstances after the date on which the statement is made or to reflect the occurrence of unanticipated events or circumstances, except as required by applicable law. This presentation is a high-level summary of our recent and historical financial results and current business developments. For more detailed information, please refer to our<u>press releases</u> and <u>filings with the SEC</u>.







## **About Cass**

### Cass is a leading provider of integrated information and payment management solutions.

Cass enables enterprises to achieve visibility, control, and efficiency in their supply chains, communications networks, facilities, and other operations. Disbursing more than \$60 billion annually on behalf of clients, and with total assets of \$2 billion, Cass is uniquely supported by <u>Cass Commercial Bank</u>. Founded in 1906 and a wholly owned subsidiary, Cass Bank provides sophisticated financial exchange services to the parent organization and its clients. Cass is part of the Russell 2000<sup>®</sup>.

Click for a brief history of Cass

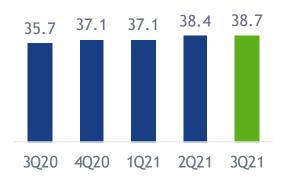
### THE CASS MISSION

To be a strong, highly profitable, and growing information and payment processing company.



# Five-Quarter Financial Highlights

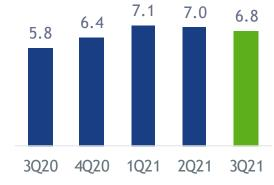
**Net Revenue** (in millions of dollars)



**Return on Average Equity** 



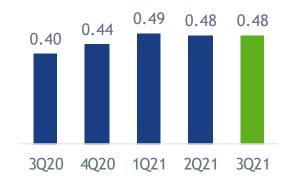




**Return on Average Assets** 









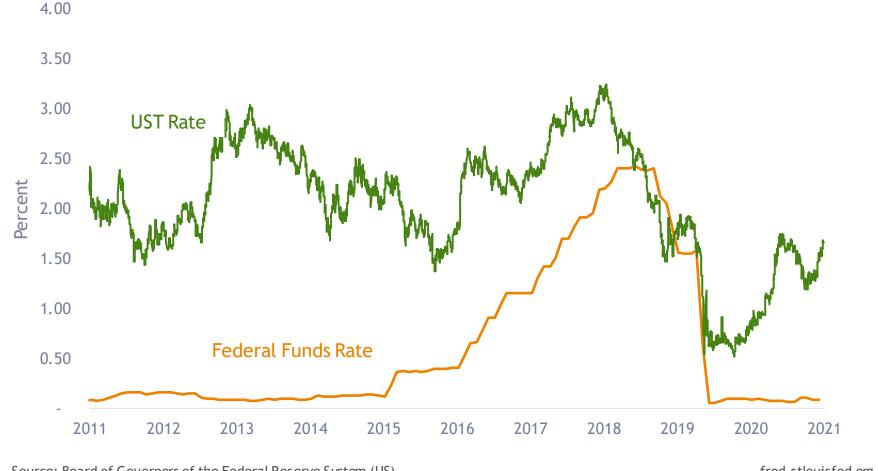
#### **Key Points:**

Pandemic impacts were clearly felt in 3Q20. Net income is up 17.7% for 3Q21 compared to 3Q20 as the transportation sector strengthened and recovery accelerated.

Net interest margin has compressed due to a decline in short- and long-term interest rates and a corresponding decline in yield on interest-earning assets.



# **10-Year UST and Federal Funds Rate**



#### **Key Points:**

A decline in interest rates and/or an extended period of low rates has a negative impact on our revenue, as less interest income is earned on our payables and deposit balances.

Source: Board of Governors of the Federal Reserve System (US)

fred.stlouisfed.org



# **Key Earnings Growth Strategies**



Improve Return on Funding

Improve return on funding despite the persistent low interest rate environment that is likely to continue for an extended period, while controlling duration and credit risk.



Achieve organic growth in our core business lines of Freight Audit and Payment, Expense Management, and Commercial Banking.

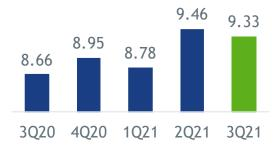


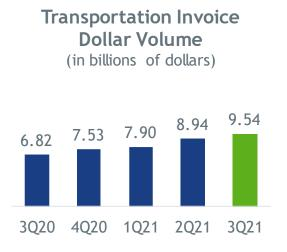
Continue to evaluate options to become more efficient and effective, as demonstrated, for example, by recent work to optimize compensation and benefits.



# **Five-Quarter Transaction Growth**

Transportation Invoice Transaction Volume (in millions)

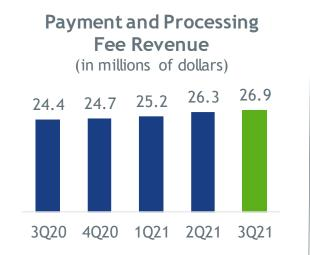




Expense Management Invoice Transaction Volume (in millions)					
7.12	6.96	7.00	6.83	6.68	
3Q20	4020	1021	2Q21	3021	

Expense Management Invoice Dollar Volume (in billions of dollars)





#### **Key Points:**

Transportation volumes for 3Q21 increased 7.8% compared to 3Q20.

Higher shipping prices are helping drive transportation dollar volumes higher in addition to new business activities.

Payment and processing revenue for 3Q21 was 8.2% higher than 3Q20.



# **Five-Year EPS Trend**

(diluted)

• Earnings per share (diluted)

Dividends declared per share



#### Key Points:

EPS of \$0.48 in 3Q21 is 20.0% higher than \$0.40 in 3Q20.

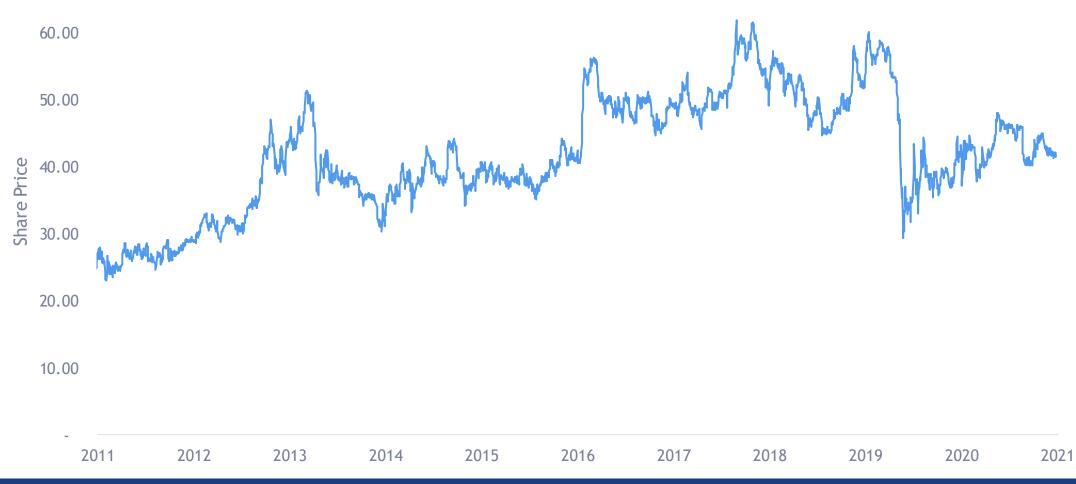
EPS of \$1.45 during the first nine months of 2021 is 12.4% higher than \$1.29 for 2020.

Dividends have increased significantly over the 5-year period and Cass has continuously paid regularly scheduled cash dividends since 1934.



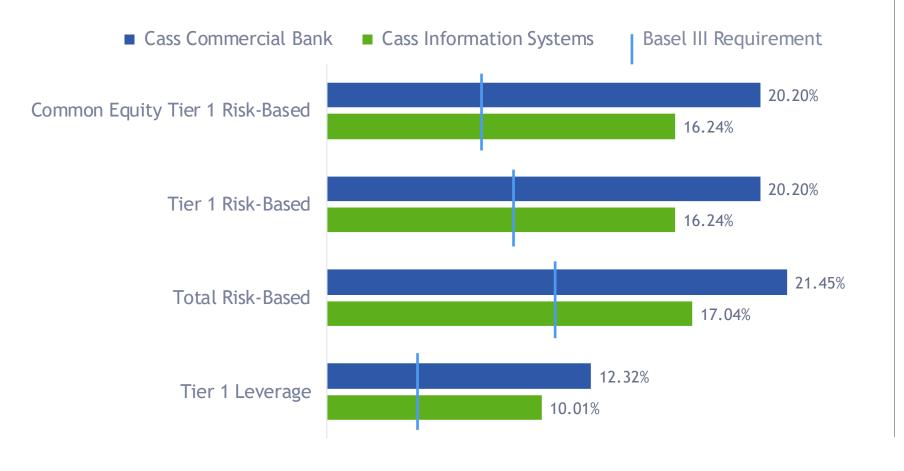
## **10-Year CASS Stock Performance**

70.00





# **Regulatory Capital**



#### **Key Points:**

All regulatory capital levels are strong at September 30, 2021 and well above Basel III requirements.

Cass Information Systems has \$134.3 million in excess capital above the 7.0% Common Equity Tier 1 Risk-Based regulatory requirement.

We have repurchased 434,938 shares of our common stock during the first nine months of 2021 at a total cost of \$19.0 million.

Capital levels are well positioned for strategic investment opportunities and organic growth.



### **How Cass Creates Value**

At Cass, we provide the means to accept highly diverse inputs spanning paper, digitized documents, digital data, and data feeds in multiple formats.

We turn unstructured inputs into structured and actionable information, typically around financial transactions but also including supporting data elements for auditing purposes.

We support client/vendor relationships, inserting highly qualified business experts and industry specialists into the conversation. We are the trusted third party, validating pricing and contractual agreements.

We are recognized by the high level of service we provide, while processing millions of these transactions and billions of dollars accurately, on time, and in a cost effective, safe, and secure manner.

We also provide payment and financing solutions in conjunction with these services and to customers of our subsidiary, Cass Commercial Bank.

To read more from Eric Brunngraber, CEO, follow this link to cassinfo.com



## Freight Audit and Payment

### **Description of Business**

Multi-national corporations rely on Cass to provide increasingly sophisticated solutions that enable **best practices in transportation spend management**. Cass processes and pays invoices, supports complex accounting needs, and delivers actionable business intelligence. In addition, working capital programs designed for clients and their carrier partners help both parties improve working capital levels.

### Value Proposition

We empower our customers to understand, control, and optimize their transportation costs. Clients achieve value in four primary ways: cost avoidance achieved through invoice audits, increased efficiency through outsourced business processes, working capital improvements supported by customized payment solutions, and better decisionmaking enabled by actionable information.



# **Shippers Who Trust Cass**





## Facility Expense Management Services

### **Description of Business**

Cass processes and pays customers' invoices for electricity, gas, water, and waste, plus more than 50 other facility-related expenses. We excel at providing accurate data, lightning fast bill turnaround, flexible funding, and general ledger integrations.

On behalf of our clients, we process more than \$1 billion in monthly spend across one million active utility accounts.

### Value Proposition

Clients rely on accurate utility usage and cost data to make informed risk management and expense management decisions in any economic situation. Cass's value offering begins with the **bill payment process** itself, which strips costs from the accounts payable process. The rich data captured from invoices is presented in a business analytics portal, where energy and sustainability managers can pinpoint opportunities for procurement, demand management, sustainability initiatives, and more.

In addition to serving end users directly, Cass is also the bill processing and data management partner behind the solutions of many of the world's leading energy management firms.



## Telecom, Mobility, and Cloud Expense Management

### **Description of Business**

Cass delivers outsourced, value-added solutions for telecom expense management (TEM), managed mobility services (MMS), and cloud expense management to Global 2000 companies who wish to gain effective cost controls and management of their voice, data, mobile, and cloud infrastructure environments.

### Value Proposition

Clients choose Cass's telecom and cloud management solutions to achieve multiple cross-functional objectives. First and foremost is every client's desire to reduce and optimize operating expenses. Today's work-from-home reality has created a specific interest in gaining a clear view of the cost to support each employee, wherever their workplace. Operationally, clients gain needed visibility to all aspects of their telecom, mobile and cloud environments so they can manage them effectively. We also enable our clients to maintain purchasing controls and compliance with vendor contracts, regulations, and business policies. Often, the data we deliver helps them identify gaps in information security compliance related to employee mobility.



## **Major Customers**





## Integrated Financial Solutions

### **Description of Business**

The Cass Integrated Financial Solutions (IFS) group develops and markets solutions for companies who initiate or receive high volumes of B2B, C2B, and B2C payments. IFS also **evaluates new business opportunities** to leverage Cass's competencies in payment management.

#### Value Proposition

Our clients leverage the combination of our sophisticated platform and payment processing abilities to achieve improved transparency, ease in funding or receiving payments, and superior reconciliation reporting all at a lower cost per transaction—and lower total cost of ownership—than other options.



INTEGRATED FINANCIAL SOLUTIONS

## **Major Customers**





## **Cass Commercial Bank**

### **Description of Business**

Cass Commercial Bank provides customized financial services products, on a national level to faith-based ministries and McDonald's restaurant franchises, and on a local level to privately owned businesses in the greater St. Louis area. Additionally, **Cass Bank provides operating and risk management services** to the parent company.

### Value Proposition

Cass Bank clients **rely on our value-added approach** to banking partnerships that leads to trusted advisor relationships with commercial and faith-based clients. Additionally, the bank supports the parent organization in **achieving its goals by managing the corporate interest-earning assets**, performing risk management, and providing sophisticated financial exchange and operating services.



## **Gyve Generosity Services**

### **Description of Business**

Gyve Generosity Services provides the resources, tools, vision, and coaching that enable faith-based organizations to **increase membership generosity**, thus allowing them to generate the financial wherewithal to fulfill their God-given missions and more meaningfully impact their communities. By combining biblical principles, industry best practices, and the unique needs of faith-based organizations, Gyve makes generosity simple.

With this operating philosophy, Gyve has seen strong growth in givers.

#### Value Proposition

Using the Gyve platform, faith-based organizations can offer their members six new, modern methods for charitable giving. Users of the downloadable app can donate by texting, creating a recurring or one-time gift, and through a unique feature called Roundup. Lobby kiosks and payment for events are also features in the platform. Combine these features with donor analytics and generosity coaching, and the Gyve platform shines compared to its competitors.



### **Shareholder Information**

#### CORPORATE HEADQUARTERS

Cass Information Systems, Inc. 12444 Powerscourt Drive, Suite 550 Saint Louis, Missouri 63131 314-506-5500 cass@cassinfo.com www.cassinfo.com

#### **COMMON STOCK**

The company's common stock trades on the NASDAQ stock market under the symbol CASS.

#### **INVESTOR RELATIONS**

Security analysts, investment managers, and others seeking financial information about the Company should contact:

Investor Relations Department Cass Information Systems, Inc. 12444 Powerscourt Drive, Suite 550 Saint Louis, Missouri 63131 314-506-5500

#### **INDEPENDENT AUDITORS**

KPMG LLP 10 South Broadway, Suite 900 Saint Louis, Missouri 63102

#### **TRANSFER AGENT**

Shareholder correspondence should be mailed to: Computershare P.O. Box 505000 Louisville, KY 40233

Overnight correspondence should be mailed to: Computershare 462 South 4th Street, Suite 1600 Louisville, KY 40202

#### SHAREHOLDER WEBSITE:

<u>www.computershare.com/investor</u>

#### SHAREHOLDER ONLINE INQUIRIES: https://www-us.computershare.com /investor/Contact

TOLL-FREE PHONE: 866-323-8170



### **Board of Directors**

**Eric H. Brunngraber** Chairman, President, and Chief Executive Officer

#### Ralph W. Clermont

Retired Managing Partner, KPMG LLP, Saint Louis, Missouri

**Robert A. Ebel** Retired Chief Executive Officer, Universal Printing Company

#### Benjamin F. (Tad) Edwards, IV

Chairman, Chief Executive Officer, and President, Benjamin F. Edwards & Company

James J. Lindemann Retired Executive Vice President, Emerson

Sally H. Roth Retired Area President – Upper Midwest, Regions Bank

#### Joseph D. Rupp Lead Director and Retired Chairman, President, and Chief Executive Officer, Olin Corporation

**Randall L. Schilling** Chief Executive Officer, OPO Startups, LLC

Franklin D. Wicks, Jr., Ph.D.

Retired Executive Vice President and President, Applied Markets, Sigma-Aldrich



### **Executive Officers**

**Eric H. Brunngraber** Chairman, President, and Chief Executive Officer

Mark A. Campbell President, Transportation Information Services

James M. Cavellier Executive Vice President and Chief Information Officer **Dwight D. Erdbruegger** President, Cass Commercial Bank Martin H. Resch Executive Vice President and Chief Operating Officer

Gary B. Langfitt President, Expense Management Services

Michael J. Normile

**Executive Vice President** 

and Chief Financial Officer

Matthew S. Schuckman

Executive Vice President, General Counsel, and Corporate Secretary

Cass Information Systems, Inc.